

Id: SSCP_spf G A.2 Date: 16/10/2024 Part 7.3 / Page 1 of 8

Summary of Safety and Clinical Performance SpermCryo[®] All-round/SpermTec[®] Cryo

This Summary of Safety and Clinical Performance (SSCP) is intended to provide public access to an updated summary of the main aspects of the safety and clinical performance of the device. The SSCP is not intended to replace the Instructions For Use (IFU) as the main document to ensure the safe use of the device, nor is it intended to provide diagnostic or therapeutic suggestions to the intended users.

1 Device identification and general information

1.1 Device trade name(s)

SpermCryo® All-round SpermTec® Cryo

1.2 Manufacturer's name and address

FertiPro NV Industriepark Noord 32 8730 Beernem Belgium

Exclusive distributor: Gynotec B.V. Jonckherenhof 7 6581 GC Malden The Netherlands

1.3 Manufacturer's single registration number (SRN)

BE-MF-000000313

1.4 Basic UDI-DI

5411967GYNS6M

1.5 Medical device nomenclature description/text

Applicable EMDN code: U08020501 (Materials/solutions for freezing/thawing for assisted reproduction)

1.6 Class of device

Class III devices according to Annex VIII of the MDR

1.7 Year when the first certificate (CE) was issued covering the device

SpermCryo® All-round / SpermTec® Cryo: 2016

1.8 Authorised representative if applicable; name and the SRN

Not applicable

1.9 NB's name and single identification number

BSI Group The Netherlands BV NB identification number: 2797



Id: SSCP_spf G A.2 Date: 16/10/2024 Part 7.3 / Page 2 of 8

2 Intended use of the device

2.1 Intended purpose

SpermCryo[®] All-round / SpermTec[®] Cryo are used for cryopreservation of human sperm for further use in Assisted Reproductive Technolgies (ART).

2.2 Indication(s) and intended patient groups

- Indications for use: SpermCryo® All-round / SpermTec® Cryo are used
 - to store donor and partner spermatozoa before assisted reproduction treatments (either IUI, IVF or ICSI):
 - to preserve spermatozoa before therapy for malignant diseases, vasectomy or surgical infertility treatments;
 - to ensure the recovery of small number of spermatozoa in severe male factor infertility.
- Intended users: SpermCryo® All-round / SpermTec® Cryo are used in specialized laboratories performing fertilization techniques, including IVF, ICSI and sperm preparation/analysis. The intended users are ART-professionals (lab technicians, embryologists, or medical doctors).
- Intended patient populations: SpermCryo[®] All-round / SpermTec[®] Cryo are used to store donor and partner spermatozoa during ART-procedures of patients and/or couples undergoing infertility treatments.

2.3 Contraindications and/or limitations

There are no known contraindications and/or limitations identified for SpermCryo[®] All-round / SpermTec[®] Cryo.

3 Device description

3.1 Description of the device

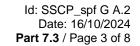
- For the principle of operation, reference is made to the IFU: FP09 I11_SPCA R01 and FP09 I11 SSP_STC R01.
- SpermCryo® All-round / SpermTec® Cryo are not intended for single use. Multiple single-procedures can be performed. The media can be used up to 7 days after bottle opening (when sterile conditions are maintained and the products are stored at 2-8°C).
- SpermCryo® All-round / SpermTec® Cryo are sterilized using aseptic processing techniques (filtration).
- SpermCryo® All-round / SpermTec® Cryo consist of water, salts, glycine and cryoprotectants (i.e. glycerol, sucrose and Human Serum Albumin) to protect sperm during cryopreservation. The inclusion of Human Serum Albumin (which is a medicinal substance derived from human blood plasma) in ART media from FertiPro is approved by the EMA (European Medicine Agency).
- Direct physical contact occurs between the media products and the human sperm cell. The medium does not come into contact with the human body.
- The lifetime for Sperm Freezing media is at least 10 years.

3.2 A reference to previous generation(s) or variants if such exist, and a description of the differences

No previous generation of the devices have been brought on the market by FertiPro.

3.3 Description of any accessories which are intended to be used in combination with the device

No accessories for SpermCryo® All-round/SpermTec® Cryo are identified.





3.4 Description of any other devices and products which are intended to be used in combination with the device

SpermCryo® All-round / SpermTec® Cryo are intended to be used with the following devices:

- > Sperm freezing straws (e.g. CBS high security sperm straws, classified as Class IIa Medical Devices)
- Freezing tank with liquid nitrogen

4 Risks and warnings

4.1 Residual risks and undesirable effects

The output from the clinical evaluation report and of the clinical evaluation outcome report of HSA are taken into account in the risk management file of SpermCryo[®] All-round / SpermTec[®] Cryo in order to determine the benefits/risk ratio.

The only remaining residual risk is the inclusion of Human Serum Albumin in SpermCryo[®] All-round / SpermTec[®] Cryo. The inclusion of this medicinal substance derived from human blood plasma in the devices is approved by the EMA.

The major benefit of HSA in SpermCryo® All-round / SpermTec® Cryo is clear:

- Inhibition of lipid peroxidation that can be damaging to sperm.
- Detoxification by binding waste products from cell metabolism.
- ➤ HSA prevents cell aggregation and adherence to laboratory equipment and promotes the ease of gamete handling and manipulation.

Potential risks of SpermCryo® All-round / SpermTec® Cryo are:

- ➤ **Batch-to-batch variation** is still a problem because of the inherent variability in donor blood. Due to this fluctuation, standardization of procedures remains difficult.
 - → For this reason, a mouse embryo assay is routinely performed as part of the batch release criteria of HSA (incoming inspection) and human sperm survival assays are routinely performed as part of SpermCryo[®] All-round / SpermTec[®] Cryo batch release criteria.
- > Secondly; with the use of a human-derived protein source, a potential risk exists of **transmitting viral or prion-carried diseases**.
 - HSA is manufactured with a pasteurization procedure that has led to an excellent viral safety record over the 50 years of clinical use. Only Plasbumin-25 or alternatively, Albunorm 25 will be used as a source of albumin, as these products are covered by a valid Plasma Master File, and the EMA has positively evaluated the usefulness, safety and benefit of the inclusion of these products in FertiPro ART-media.
 - On the other hand, despite the rigorous quality controls, all cell culture media should still be treated as potentially infectious. At present, there is no known test method that can offer full assurance that products derived from human blood will not transmit infectious agents. The use of SpermCryo® All-round / SpermTec® Cryo is restricted to the cryopreservation of human sperm and is not intended to be in direct contact with users or patients. Even so, the instructions for use / MSDS clearly warn that the medium contains human albumin solution and that protective clothing should be worn.



Id: SSCP_spf G A.2 Date: 16/10/2024 Part 7.3 / Page 4 of 8

Based on this analysis it is concluded that the benefit of adding HSA to the media outweighs the risk and the overall residual risk related to the use of SpermCryo[®] All-round / SpermTec[®] Cryo for cryopreservation of human sperm has been judged acceptable.

With respect to the above, following information is provided to the customer:

- Product composition is clearly indicated on the labels and instructions for use
- Instructions for use contains the following warnings:
 - Standard measures to prevent infections resulting from the use of medicinal products prepared from human blood or plasma include selection of donors, screening of individual donations and plasma pools for specific markers of infection and the inclusion of effective manufacturing steps for the inactivation/removal of viruses. Despite this, when medicinal products prepared from human blood or plasma are administered, the possibility of transmitting infective agents cannot be totally excluded. This also applies to unknown or emerging viruses and other pathogens. There are no reports of proven virus transmissions with albumin manufactured to European Pharmacopoeia specifications by established processes. Therefore, handle all specimens as if capable of transmitting HIV or hepatitis.
 - All blood products should be treated as potentially infectious. Source material used to manufacture this product was tested and found non-reactive for HbsAg and negative for Anti-HIV-1/-2, HIV-1, HBV, and HCV. Furthermore, source material has been tested for parvovirus B19 and found to be non-elevated. No known test methods can offer assurances that products derived from human blood will not transmit infectious agents.

No other known undesirable side-effects are identified.

4.2 Warnings and precautions

Besides the above, attention should be paid to the following warnings and precautions (as described in the instructions for use):

- Do not use the product if:
 - it becomes cloudy or shows any evidence of microbial contamination
 - seal of the container is opened or defect when the product is delivered
 - expiry date has been exceeded
- > Do not freeze before use
- Do not re-sterilize after opening
- ➤ Aseptic technique should be used to avoid possible contamination. SpermCryo[®] All-round / SpermTec[®] Cryo do not contain any antibiotics.
- Always wear protective clothing when handling specimens.
- Any serious incident (as defined in European Medical Device Regulation 2017/745) that has occurred should be reported to FertiPro and the competent authority of the Member State in which the user and/or patient is established.

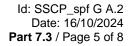
4.3 Summary of any field safety corrective action (FSCA including FSN) if applicable

No field safety corrective actions with regard to SpermCryo® All-round/SpermTec® Cryo were needed.

5 Summary of clinical evaluation and post-market clinical follow-up (PMCF)

5.1 Real-word evidence analyses

A literature search is performed on a yearly basis, to investigate whether clinical embryology and ART outcomes obtained during the search are consistent with the clinical outcomes described in the following benchmark papers from the European Society of Human Reproduction and Embryology (ESHRE):





• Embryological outcomes:

ESHRE Special Interest Group of Embryology, 'The Vienna consensus: report of an expert meeting on the development of art laboratory performance indicators', Hum Reprod Open, 2017: hox011. ICSI normal fertilization rate: ≥65%

(lower range: 55%)

IVF normal fertilization rate: ≥60%

(lower range: 50%)

Blastocyst development rate: ≥40%

(lower range: 30%)

• Clinical ART outcomes:

	In vitro fertilization	Intra cytoplasmic	Frozen embryo	Intrauterine
Smeenk, J., C.	(IVF):	sperm injection	transfer (FET):	insemination (IUI):
Wyns, C. De		(ICSI):		
Geyter, M. Kupka,				
C. Bergh, I.	Clinical pregnancy	Clinical pregnancy	Pregnancy rate per	Delivery rate per cycle
Cuevas Saiz, D.	rate per aspiration:	rate per aspiration:	thawing:	(using husband semen
De Neubourg, K.	18.4 – 53.1%	16.0 – 46.1%	22.5 – 50.1%	IUI-H): 1.9 – 23.1%
Rezabek, A.				
Tandler-Schneider,	Clinical pregnancy	Clinical pregnancy	Pregnancy rate per	Delivery rate per cycle
I. Rugescu, and V.	rate per transfer:	rate per transfer:	transfer:	(using donor semen
Goossens. 2023.	27.4 – 63.0%	26.9 – 52.1%	22.5 – 56.0%	IUI-D): 6.5 – 27.9%
'ART in Europe,				
2019: results	Delivery rate per	Delivery rate per	Delivery rate per	
generated from	aspiration:	aspiration:	thawing: 7.2 - 41.4%	
European registries	23.3 – 29.4%	10.6 – 28.6%		
by ESHRE', Hum			Delivery rate per	
Reprod, 38(12):	Delivery rate per	Delivery rate per	transfer:	
2321–2338.	transfer:	transfer:	8.4 – 42.4%	
	17.9 – 45.9%	12.1 – 39.4%		

The following acceptable outcomes of the **sperm parameters** are set (based on results found in the literature):

- a reduction in sperm motility is set on 50-60% after cryopreservation with SpermCryo[®] All-round
 / SpermTec[®] Cryo *
- a reduction in sperm vitality is set on 50% after cryopreservation with SpermCryo[®] All-round / SpermTec[®] Cryo *
- effect on sperm DNA fragmentation is comparable with that of similar devices with identical intended use as SpermCryo® All-round / SpermTec® Cryo on the market
- fertilization potential of sperm cryopreserved with SpermCryo[®] All-round / SpermTec[®] Cryo is comparable with that of fresh sperm

Sperm vitality, motility and Sperm DNA fragmentation are important parameters to evaluate the quality of the spermatozoa upon cryopreservation, but importantly, reduction of these parameters do not exclude that the thawed semen sample will result in a successful ART procedure. Based on these parameters, the physician will determine which ART, i.e. IUI, IVF or ICSI, will be used to have the highest

^{*} In case of a comparative study with similar devices with identical intended use as SpermCryo® All-round / SpermTec® Cryo: the reduction of sperm motility/vitality is not significantly lower than the reduction in sperm motility/vitality of the cryopreservation media of competitors.



Id: SSCP_spf G A.2 Date: 16/10/2024 Part 7.3 / Page 6 of 8

chance to succeed. As indicated above, the ICSI technique circumvents the natural selection process in fertilization and enables the successful use of spermatozoa with severely impaired characteristics to achieve clinical pregnancy. The devices included in this clinical evaluation report are for professional use only, and do need the knowledge of these professionals to interpret the semen samples upon thawing.

65 articles were retrieved that describe the safety and performance of SpermCryo® All-round / SpermTec® Cryo. Due to reasons of confidentiality, these papers are not listed. Note however that all outcomes described in these additional articles are consistent with the outcomes as described in the benchmark papers.

It can be concluded from these papers that embryological and ART outcomes, when SpermCryo® All-round / SpermTec® Cryo are used, are consistent with the clinical outcomes described in the benchmark papers from the ESHRE (Wyns et al. 2022; ESHRE Special Interest Group of Embryology 2017), suggesting a safe and adequate performance. Also the effects on motility, viability, DNA fragmentation and fertilization potential after cryopreservation of sperm with SpermCryo® All-round / SpermTec® Cryo are within acceptable limits and comparable with other products on the market, again suggesting a safe and adequate performance.

5.2 Device registries

Clinical data on more than 600 cycles (IVF and ICSI cycles) is obtained from IVF centers in Europe that use SpermCryo[®] All-round / SpermTec[®] Cryo. Embryological and ART outcomes of these clinics are consistent the published outcomes as reported by the Vienna consensus group and the ESHRE.

5.3 Analysis complaints, customer/market feedback, vigilance

No additional actions were initiated, based on the cumulative nature and/or occurrence of all complaints, customer/market feedback and vigilance (if any) during the PMCF analysis.

5.4 An overall summary of the clinical performance and safety

Cryopreservation of human semen samples is an essential step in the management of fertility and is routinely used in ART clinics and andrology labs. Despite the success of this technique, cryopreservation of semen samples is associated with damage to the frozen/thawed semen sample, which is inherent to the cryopreservation method. An optimal cryopreservation method for human spermatozoa which would circumstance these advantages is not yet determined. With this in mind, it is important to evaluate the damaging effects after cryopreservation with SpermCryo® All-round / SpermTec® Cryo and to evaluate if these effects are comparable with other cryopreservation media on the market. The main damaging effects after cryopreservation are decreased motility, decreased viability and increased DNA fragmentation.

All these aspects are studied in the clinical evaluation report of the SpermCryo[®] All-round / SpermTec[®] Cryo. It could be concluded that SpermCryo[®] All-round / SpermTec[®] Cryo function as stated by the manufacturer and that no complications or problems have been reported.

This is established by clinical data which demonstrate that

- ART/embryology outcomes (from literature or received from IVF clinic) of procedures in which the SpermCryo® All-round / SpermTec® Cryo are consistent with the normal range of published outcomes as reported by the ESHRE. The results found in literature are within the acceptable defined outcomes concerning the different sperm parameters (motility, vitality, DNA fragmentation and fertilization potential)



Id: SSCP_spf G A.2 Date: 16/10/2024 Part 7.3 / Page 7 of 8

- The results regarding motility and vitality found in literature are not significantly lower than the results from cryopreservation media of competitors

Moreover, there is no evidence from the clinical data, as well as from the registered complains, market/customer feedback and/or vigilance that SpermCryo® All-round / SpermTec® Cryo are toxic for gametes and embryos, nor that the media have risk for mutagenity, oncogenicity, teratogenity, carcinogenity, cytotoxicity, allergenicity and irritancy for patients and users.

5.5 Ongoing or planned PMS/PMCF

PMS/PMCF for SpermCryo® All-round / SpermTec® Cryo (including PMS/PMCF for the HSA component included in SpermCryo® All-round / SpermTec® Cryo) will be performed at least yearly and will include analyses of real-world evidence by performing a literature search, screening of device registers for clinical data, as well as analysis of all complaints, customer/market feedback, vigilance.

The SSCP will be updated with information from the PMS/PMCF, if this is needed to ensure that any clinical and/or safety information described in this document remains correct and complete.

6 Possible diagnostic or therapeutic alternatives

Cryopreservation is a necessary tool in ART. Two different methods, i.e. conventional slow-freezing and vitrification of spermatozoa exist. Conventional slow-freezing as performed with SpermCryo® All-round / SpermTec® Cryo is still the most commonly used technique and almost all products currently on the market by competitors are based on this technique.

Sperm vitrification is described in literature but is still under development, and does have some remaining challenges to tackle (for further reading see reviews: (Sharma et al. 2015) and (Li et al. 2019). This is reflected in the fact that no commercial media are currently available on the market for sperm vitrification.

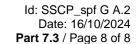
7 Suggested profile and training for users

SpermCryo[®] All-round / SpermTec[®] Cryo are used in specialized laboratories performing fertilization techniques, including IVF, ICSI and sperm preparation/analysis. The intended users are IVF professionals (lab technicians, embryologists, or medical doctors).

8 Reference to any applicable common specification(s), harmonized standard(s) or applicable guidance document(s)

The following guidance document was used:

MDR 2017/745	European Medical Device Regulation 2017/745 of 5 April 2017.
(EN) ISO 13485:2016	Medical devices — Quality management systems — Requirements for
(Amd 11:2021)	regulatory purposes.
(EN) ISO 20417:2021	Medical devices: information supplied by the manufacturer.
ISO 10993-1:2018/EN ISO 10993-1:2020	Biological evaluation of medical devices Part 1: Evaluation and testing.
ISO 10993-18:2020/Amd 1/2022 / EN ISO 10993- 18:2020/A1:2023	Biological evaluation of medical devices – Part 18: Chemical characterization of medical device materials within a risk management process.
ISO 13408-1:2008 (Amd 1:2013)/EN ISO 13408-	Aseptic processing of health care products – Part 1: general requirements.
1:2015	Agentic processing of health care products. Dort 2. Filtration
(EN) ISO 13408-2:2018	Aseptic processing of health care products – Part 2: Filtration.
(EN) ISO 13408-6:2021	Aseptic processing of health care products – Part 6: Isolator systems.





(EN) ISO 14644-1:2015	Cleanrooms and associated controlled environments – Part 1: Classification of air cleanliness by particle concentration.	
(EN) ISO 14644-3:2019	Cleanrooms and associated controlled environments - Part 3: Test methods	
(EN) ISO 14971:2019 (Amd 11:2021)	Medical devices – Application of risk management to medical devices.	
(EN) ISO 15223-1: 2021	Medical devices - Symbols to be used with medical device labels, labelling and information to be supplied - Part 1: General requirements.	
(EN) ISO 17665-1:2006	Sterilization of health care products – Moist heat – Part 1: Requirements for the development, validation and routine control of a sterilization process for medical devices.	
ISO 23640:2011/EN ISO 23640:2015	In vitro diagnostic medical devices: Evaluation of stability of in vitro diagnostic reagents (Applicable with exclusion of the following sections: No standard is available for the evaluation of stability of Medical Devices, therefore this standard is used as guideline for the set-up of the stability testing)	
(EN) ISO 11737-1:2018, A1:2021	Sterilization of health care products - Microbiological methods - Part 1: Determination of a population of microorganisms on products	
EN 556-2:2015	Sterilization of medical devices – Requirements for medical devices to be designated 'STERILE' –Requirements for aseptically processed medical devices.	
IEC 62366-1:2015 (Amd 1:2020)	Medical devices - Part 1: Application of usability engineering to medical devices.	
NBOG BPG 2014-3	Guidance for manufacturers and Notified Bodies on reporting of Design Changes and Changes of the Quality System	
EMA/CHMP/578661/2010	EMA recommendation on the procedural aspects and dossier requirements for the consultation to the EMA by a notified body on an ancillary medicinal substance or an ancillary human blood derivate incorporated in a medical device or active implantable medical device.	
Ph. Eur. 0255	European Pharmacopoeia monograph 0255 – Human albumin solution	

9 Summary of the safety and clinical performance of the device intended for patients

A summary of the safety and clinical performance of the device intended for patients, is not applicable as the device is for professional use only.

10 Revision history

SSCP revision number	Date issued	Change description	Revision validated by the Notified Body
A.1	12/02/2024	Initial version	Date: Version A.1 is validated by the Notified Body. Validation language: English
A.2	16/10/2024	Update 2024	Not submitted for validation, as there were no significant changes that required validation.

11 Summary of the safety and clinical performance of the device intended for patients

A summary of the safety and clinical performance of the device intended for patients, is not applicable as the device is for professional use only.